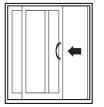
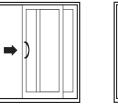
Specifications

Dimensions Door/Panel Configurations and Finished Sizes

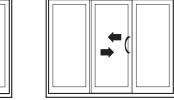




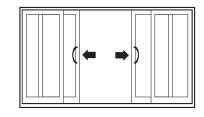




(XO-Slide Right)



(OXO-Slide Centre L or R) (OOX-Slide R or XOO Slide L)



(OXXO-Slide R and Slide L from Centre)

2 Panels

Finished Sizes						
59 _{1/2}	W	Χ	79 _{1/2} H			
71 _{1/2}	W	Χ	79 _{1/2} H			
95 _{1/2}	W	Χ	79 _{1/2} H			
Screen Sizes						
S	cree	en S	Sizes			
		、	Sizes 76 5/8 H			
29 _{1/2}	W	Х	31203			
29 _{1/2} 35 _{1/2}	W W	X X	76 _{5/8} H			

Glass Sizes 22 W x 67_{1/2} H 28 W x 67_{1/2} H 40 W x 67_{1/2} H

3 Panels

Finished Sizes						
90 _{1/4} W x 79 _{1/2} H						
108 _{1/4} W x 79 _{1/2} H						
144 _{1/4} W x 79 _{1/2} H						
Screen Sizes						
29 _{1/2} W x 76 _{5/8} H						
35 _{1/2} W x 76 _{5/8} H						
47 _{1/2} W x 76 _{5/8} H						
Glass Sizes						
22 W x 67 _{1/2} H						
28 W x 67 _{1/2} H						
40 W x 67 _{1/2} H						

Finished Sizes						
117 _{1/4} W x 79 _{1/2} H						
141 _{1/4} W x 79 _{1/2} H						
189 _{1/4} W x 79 _{1/2} H						
Screen Sizes						
29 _{1/2} W x 76 _{5/8} H						
35 _{1/2} W x 76 _{5/8} H						
47 _{1/2} W x 76 _{5/8} H						
Glass Sizes						
22 W x 67 _{1/2} H						
28 W x 67 _{1/2} H						
40 W x 67 _{1/2} H						

4 Panels

Finished Sizes					
117 _{1/4} W x 79 _{1/2} H					
141 _{1/4} W x 79 _{1/2} H					
189 _{1/4} W x 79 _{1/2} H					
Screen Sizes					
29 _{1/2} W x 76 _{5/8} H					
35 _{1/2} W x 76 _{5/8} H					
47 _{1/2} W x 76 _{5/8} H					
Glass Sizes					
22 W x 67 _{1/2} H					
28 W x 67 _{1/2} H					
40 W x 6742 H					

The most advanced vinyl Superior quality Beauty and performance Reliability Energy efficiency



Performance Newcastle Patio Door Series meets Class R-PG50 - Type SD

Standards	Air Tightness	Water Tightness	Positive Design Pressure
AAMA/WDMA/CSA 101/1.S.2/A440-08	Passed/A3	8 psf	DP75















Features

Hardware & Glass Options



The Newcastle Patio DoorSeries.

is Sunview's pride and joy the highest value, the best performance and with numerous sought-after upgrades standard, including welded sash, and whisper quiet rollers. Beautifully appointed in every component, offering performance and reliability. Step back and look at the fine details. the highest quality accessories and colour options. It's the execution of a uncompromising vision in state-of-the art vinyl, unmatched anywhere for durability.

We are proud of the **Newcastle** Patio Door, and we know you will be too, as you step into the new environment it so capably provides.

Frame & Panel

- Multi-chamber frame and sill • Elegant heavy-duty screen
 - All vinvl 47/8". 61/8" and 67/8" frame and sill
 - Welded 45° frame and sash
 - 2"x 5" vinyl steel reinforced welded sash
 - Double weather strip on meeting rails



Precision Adjustable Rollers are whisper quiet, high quality, and installed in the active panel.

A unique handle set with integrated keylocks. Available in Satin Nickel, Polished Brass or Oil Bronze.

Standard Elegant Hardware

heavy-duty stainless steel system providing three locking points on the door frame, comes as standard hardware.

Multi-point lock

Multi-point Lock. A

0



Two Position Kick Locks mount on the bottom of the operating door. Used as secondary lock with door in the closed position. Available in white, beige or brown.



Guardian Locks mount on the top of the operating door; security bolt locks into the frame. Available in white, beige or brown.

Optional Frame & Sash

- 4_{1/2}" sill plate
- Brick mold
- Stainless steel hardware kit



Optional Decorative Grills

Internal grills are available in a wide range of design styles with colours that include Flat Grills in Two-tone, White, Brass and Pewter: Georgian Grills in White, and Pencil Grills in White, Brass and Pewter.

Optional Decorative Glass, Inserts and Screens







Spectrum (decorative bevels)



Retractable Screen

Optional Internal Mini-Blinds

- Fingertip operation
- No external cords
- No dusting
- Low-E glass

From maximum visibility to complete privacy at the tip of a finger. Slide the lever to raise, lower or tilt the miniblinds which are sealed between the insulated glass unit ensuring complete maintainance-free operation.



Optional Exterior Colours

Sunview Patio Doors boast a wide range of colour options that feature a finish which is U.V. stable, has a superior adhesion process and is impact resistant



Enhancing the outstanding

1" high-performance glazing

found in Cardinal® Low-E

glass and Edgetech Super

Spacer® technology.

thermal efficiency is the

Standard Features

Pocket covers on interior,

exterior jambs and sill

locking system

Glazing

Whisper quiet rollers

• Triple point stainless steel

Assembled (specify handing)









